

# ONBOARDING GUIDE

For exhibitors

# A COMPANY PROFILE Visible on various channels



# InnoTrans WEBSITE

- ✓ Your company profile in a compact version available before, during and after the show
- $\checkmark$  Global reach and open to all participants 24/7

Exhibitor list

**InnoTrans PLUS Platform** 

**InnoTrans PLUS Platform** 

- ✓ A full version of your company profile including detailed information and different contact options
- ✓ Networking & Matchmaking

#### InnoTrans APP

- $\checkmark$  The smart companion for the trade show
- ✓ Favorites and network contacts synchronized from the InnoTrans PLUS
- ✓ Available for iOS and Android

#### InnoTrans APP



# **Your Media Package**

# The following services are included in your stand registration:

### **MAIN EXHIBITOR**

- ⊘ Company Data, Description & Logo
- $\odot$  Contact Person
- $\odot$  Links
- ⊘ Multimedia Uploads
- ◎ Social-Media Links (e.g. Facebook, LinkedIn)
- $\odot$  5 Main entries in the product group directory
- $\odot$  3 Product entries with image, text and multimedia

### **CO-EXHIBITOR**

- ⊘ Company Data, Description & Logo
- $\ensuremath{\oslash}$  Contact Person
- $\odot$  Links
- ⊘ Multimedia Uploads

#### PREMIUM UPGRADE

Extended company profile on the InnoTrans PLUS & App: When booking a higher-value Media Package (upgrade), the existing package will be credited. The credit will be added to your shopping cart after logging in to the advertising shop.

View in the Advertising Shop ACCESS TO THE EXHIBITOR AREA & CONTENT MANAGER

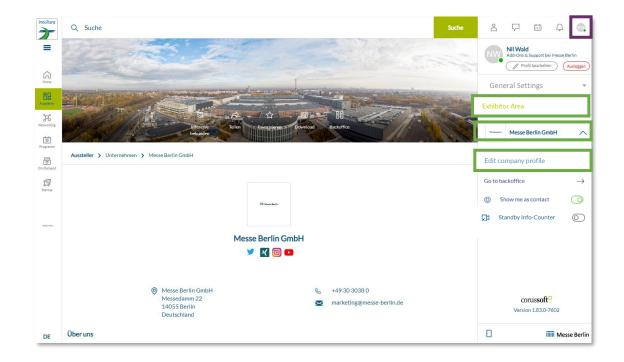
The person entered as the main contact during stand registration in the exhibitor portal receives access to the Content Manager in the exhibitor area of the InnoTrans PLUS Platform.

Please reduce the zoom in your browser settings if not all functions are displayed.

#### How to access the Content Manager:

- 1. First register on the InnoTrans PLUS Platform using the e-mail address e-mail address that you entered under "Main contact" when you registered your stand.
- 2. Edit your personal profile and save it.
- 3. Then click on "Settings" at the top right.
- 4. Open the "Exhibitor area" tab.
- 5. Click on the company logo to go to your company profile.
- 6. Click on "Edit company profile" to access the Content Manager. This opens a new tab in the browser, and you are directly in the Content Manager, where you can edit your company data.

Once you have entered your data in the Content Manager, you can go back to the InnoTrans PLUS platform and check the result. Changes can be made at any time.

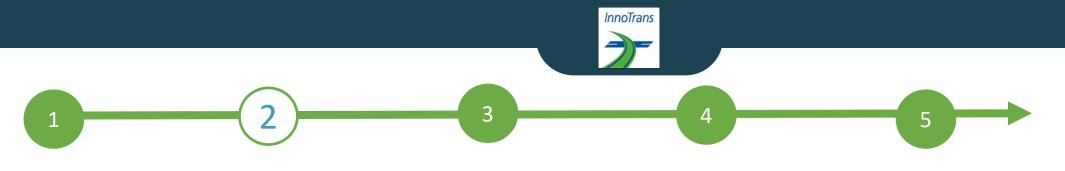


**Please note:** Only the main contact will see the "Edit company profile" button. Other team members will not see this button. If several members are to edit the company profile, the link that opens in the new tab can be shared.

InnoTrans PLUS Platform

InnoTrans

4



#### EDIT DATA IN THE CONTENT MANAGER

#### **General tips:**

- The navigation menu on the left will guide you through the various areas that need to be edited in order to complete your entry. You will also find additional links to further information.
- Click on "Publish" in the top right-hand corner after each edit to save the changes.
- In each editing field, you can choose between the options
   "Translation German" or "Translation English" to edit the content
   in the respective language. We advise you to edit the
   information in both languages.

noTrans		Discard changes	Publish	
ompany Profile	Description			
ategories	● English (Default) ○ German (Translation)			
inks				
oducts	Company portrait*			
lultimedia	Berlin has been a trade fair location for 200 years, and one of the fair company, Messe Berlin makes a major contribution to the cit every year. Its broad portfolio includes the global brands and lear	ty's position. It designs, markets and orga ding trade fairs IFA, InnoTrans, ITB, FRUIT	nizes hundreds of live events LOGISTICA and the	
xhibitor News	International Green Week, as well as major conferences and outstanding events, such as the Fan Mile at the Brandenburg Gate. With around 90 offices abroad, Messe Berlin markets its events in over 170 countries. Every year around 25,000 media representatives from all over the world are accredited to the events at the company's headquarters under the Radio Tower in Berlin alone. Messe Berlin strives 198,4000 be an outstanding host to visitors at all of its events, to provide the best possible business impetus and to ensure fair conditions for			
	Short teaser text*			
dvertising Shop	Berlin has been a trade fair venue since 1822, and for many deca Messe Berlin - Hosting the world	ades one of the most important worldwide	2.	



### **EDIT DATA IN CONTENT MANAGER - HOME PAGE**

You can create your main entry on the start page:

- logo & background image
- basic data & company description
- social media accounts

#### Tips:

- The background image must be uploaded in different sizes for the web and app view so that it looks good on all screens.
- We generally recommend using a wallpaper or mood image as the background image and advise against using an image with text.

InnoTrans			Änderungen verwerfen	Veröffentlichen	
Company Profile	Messe Berlin GmbH		hibitor entry. The navigation menu on i		
Categories	to further divisions.	nish your company prome, i.e. your ex	mbroi entry. The navigation menu on	ine left side will guide you	
Links	Logo and Background Image				
Products	Company Logo	Background Image for your Com	oany Profile		
Multimedia	()				
Exhibitor News	Drag your image here.		Drag your image here		
	Image size: 500 x 500 px, formats: jpeg, png, file size: max. 5 MB	Size: 2561	: 2560 x 640 px, format: jpeg, png, maximum size: 5MB		
Advertising Shop					
	Browse files	Browse files	Delete cu	rrent image	
	Delete current image				

## **EDIT DATA IN CONTENT MANAGER - Categories**

2

- When registering in the exhibitor portal, you enter the product groups that apply to your company and these are automatically adopted for your company entry in the InnoTrans PLUS Platform. You can change the selected product groups at any time.
- To open the selected product groups, please click on the displayed name and not on the adjacent arrow.
- You can see the number of product groups already selected and those still available in the top right-hand corner

7)		
Company Profile	Product groups	Added (0) of 8
Categories	You can choose appropriate product groups for your company here. Please note that you can select as main your media package. If you have booked additional product groups, you can add them anytime.	ny product groups as included
Links	Search for categories	
Products		
Multimedia	Product groups >	
Exhibitor News		
Advertising Shop		
	-	

5

InnoTrans

4



## **EDIT DATA IN CONTENT MANAGER - LINKS**

• Click on "Add link" to open the editing area where you can enter and name a link

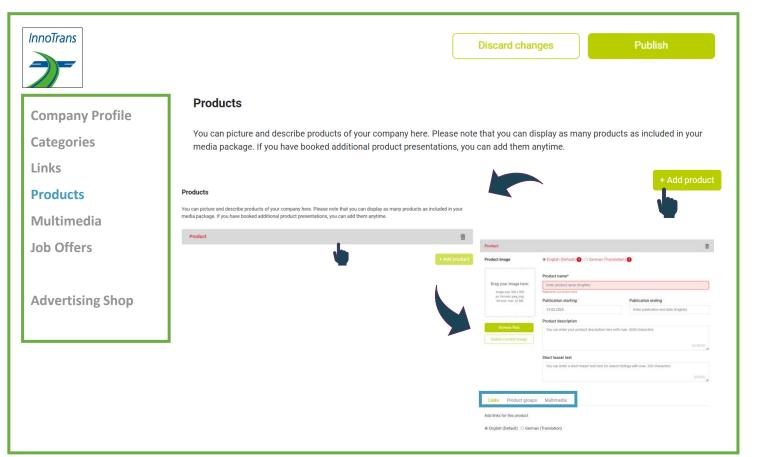
InnoTrans	Discard changes Publish
Company Profile	Links
Categories	You can add links to your websites and determine adequate displayed titles for them.
Links	English (Default) O German (Translation)
Products	
Multimedia	+ Add link
Exhibitor News	
Advertising Shop	Links You can add links to your websites and determine adequate displayed titles for them.   English (Default) () German (Translation) ()
	Link
	URL*     Displayed title*       Enter your URL     Enter your text       Please enter your unit     Please enter your link name
	+ Add link

## **EDIT DATA IN CONTENT MANAGER - PRODUCTS**

7

- Click on "Add product" and then on "Product" to open the editing area where you can edit the product information.
- In the lower part of the editing area you will find three further tabs: "Links", "Product groups", "Multimedia"

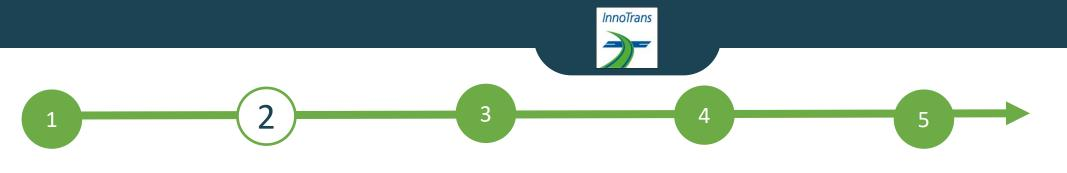
**Important:** If you already have a completed entry from your participation in InnoTrans 2022, please still check the product groups entered for your existing products and update them if necessary. The product groups contribute significantly to the visibility of your products.



5

InnoTrans

4



#### **EDIT DATA IN CONTENT MANAGER - MULTIMEDIA**

• Under "Multimedia" you can upload additional information material about your company such as PDFs, images and videos.

InnoTrans	Discard changes Publish
Company Profile	Multimedia
Categories	Here you can attach further files to your trademark. You can add PDFs, images or short videos (recommended video format: MP4).
Links	English (Default) O German (Translation)
Products	
Multimedia	Drag your file here.
Exhibitor News	maximum size: 50MB
Advertising Shop	Position Preview File

# EDIT DATA IN CONTENT MANAGER- ADDITIONAL SERVICE: JOB OFFER

3

InnoTrans

4

• If you wish to further engage with participants through the digital channels of the InnoTrans PLUS platform, you have the option to book additional content, such as job offers, through the Advertising Shop.

2

- Immediately after booking in the Advertising Shop, this tab is activated for editing in the Content Manager.
- You can maintain this content like a product (page 9)

Book your Premium Upgrade now

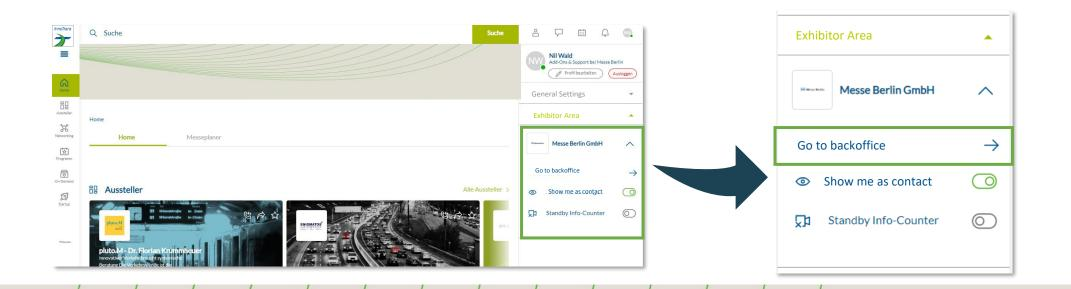
InnoTrans		Discard changes	Publish
Company Profile Categories	<b>Jobs</b> Here you can add your job offers. Please note that you can display as many as you have booked separately.	many job offers as included in you	Added (0) of 1 r media package respectively as
Links Products			+ Add jobs
Multimedia			
Job Offers Advertising Shop			



#### **BACKOFFICE & CONTACT PERSON**

#### Exhibitor area, back office and visibility

- In addition to access to the Content Manager, you will also find access "Go to backoffice" and the option to release your personal profile as a contact for your company in the exhibitor area.
- In the back office, you have the option of entering additional company staff as contact persons for the company.





## **ADD STAFF MEMBER**

	Q Suche				Suche
=	Aussteller > Unternehmen > Messe Berlin GmbH > Back	koffice			
Home	1				
Aussteller	Team Visitors	Contact request	Meeting request	Statistic	
Networking	2				
Programm	Q Search additional staff				
Dn-Demand	3	Add staff			
<b>D</b> Startup	•				

#### Add staff member via the back office

Start by inviting your staff members to create a networking profile on the platform.

- 1. Search for the names of your team members under the "Team" tab using the search bar.
- 2. Select the person and click on "Add staff".
- 3. The person then appears in the company profile as a contact person for your company and can get in touch with other participants and make appointments for the trade fair.

#### **Other functions:**

- In the back office, you can see who has clicked on your company profile under the "Visitors" tab.
- Under the tab "Contact request" and " Meeting request" you will receive your requests from visitors or companies who would like to get in touch with you.



# InnoTrans PLUS ADVERTISING SHOP

#### More digital presence

- Visit our Advertising Shop and be inspired by our highlights to find the right advertising for your company and stand out from the competition.
- To create an account in the Advertising Shop, please click <u>here</u> and then enter the e-mail address that you entered under "Main contact" when you registered your stand.
- You must also enter your customer number. You will find this next to the company name in our e-mail "Complete your online entry on the InnoTrans PLUS Online Platform!". If you have not yet received this e-mail or do not have it to hand, you can ask our support team for your customer number.



Digitale Werbemöglichkeiten 🤊

# **CONTACT &** SUPPORT



# Your contact for advertising opportunities:

**MB** Capital Services GmbH Thüringer Allee 12 A 14052 Berlin +49 30 3038 2500 support@messe-berlin.de

Link to the Advertising Shop: InnoTrans PLUS Advertising Shop

# Contact us for questions about the platform:

Support: +49 30 3038 2500 support@messe-berlin.de 15